

# Vitodens 200-W & Vitodens 222-F Heat Exchanger Replacement Report (USA)

For use with: Vitodens 200-W, B2HB 19, 26, 35 Vitodens 222-F, B2TB 19, 35

To receive reimbursement, please complete the electronic form on the website or this report. Ensure all fields are clearly filled out and return to Viessmann Manufacturing Company (US) Inc. as a photo or scanned copy of this page attached in an email, fax or by mail.

Email: recall@viessmann-us.com

Fax: 401-732-0590 Tel: 1-833-799-4976 Mail: Attn: Recall Coordinator

Viessmann Manufacturing Company (US) Inc.

45 Access Road


Warwick, Rhode Island, 02886

#### Invoicing:

- 1) Please reference <u>Project #5810000004</u> and the <u>Boiler Serial Number (xxxxxxxxxxxxxxxxx</u>) on your invoice to Viessmann Manufacturing Company (US) Inc.
- 2) Send the invoice for this job along with this completed report to the email address or fax number listed above.

Heat Exchanger Replacement Completed by (Company):			
Name of Representative (Compan	y):		
Telephone (Company):			
Email (Company):			
Labour Time:	(hours)		
Travel Time:	(hours)		
Travel Distance:	(miles)		
Heat Exchanger Replacement Date:			(dd/mm/yyyy)
Installation Address:			
City/Town:			
State:		Zip Code:	
Boiler Serial Number:  *Serial number (16 digit) label loc			
Existing Heat Exchanger Serial Nu *Serial number (12 digit) located	on ASME metal rating	plate (riveted to old	heat exchanger, see next page)
Replacement Heat Exchanger Ser *Serial number (12 digit) located	ial Number: on ASME metal rating	plate (riveted to nev	w heat exchanger, see next page)
Check the box to confirm that the	YELLOW sticker has be	en applied to the CS	SA rating plate on the boiler cover:
Check the box to confirm that a clear photo of the ASME rating plate is attached to this report:			
Check the box to confirm the ASME rating plate has been removed from the heat exchanger and destroyed:			

5837 622 - 01 01/2019 Page 1 of 2




## Vitodens 200-W, B2HB Serial Number Locations The 16-digit boiler serial num



The 16-digit boiler serial number  $\bigcirc$ , is located on the lower left hand side of the boiler (front white cover must be removed).

The 12-digit heat exchanger serial number  $\mathbb{B}$ , is indicated on the metal rating plate located on the front left hand side of the boiler (front white cover must be removed).




### Vitodens 222-F, B2TB Serial Number Locations



The 16-digit boiler serial number (A), is located on the top right hand side of the boiler (front white cover and inside boiler cover must be removed).

The 12-digit heat exchanger serial number B, is indicated on the metal rating plate located on the front left hand side of the boiler (front white cover and inside boiler cover must be removed).



### **IMPORTANT**

Submit a clear photo of this ASME rating plate along with this report.

### **Vitodens ASME Rating Plate Removal**

Using tin snips, remove the ASME rating plate © from the heat exchanger. Upon removal cut the rating plate into two pieces.

Page 2 of 2 5837 622 - 01 01/2019